Lookbook 2018

ΤM

Riding The Wave

A message from Life Floor CEO Jonathan Keller

Last year, Life Floor renewed our core commitments to aquatic safety and design, guaranteeing a world-class experience for everyone who comes in contact with our products.

To start, we engineered the best to be even better. Life Floor's new Ripple 2.0 (We've been calling it "Gripple" around the office, much to the amusement of our Brand team) takes all the trusted features of our classic texture and increases performance dramatically (page 6). Inspired by a determination to reduce hydroplaning on splash pads, we cannot wait to get our new, improved Ripple in wet areas around the world.

This spring, we founded the Life Floor Studio, a creative new initiative to better serve our partners in the architecture and design space, with the added goal of providing affordable, beautifully designed decks and splash pads to local communities. Our Studio has already produced nearly 200 unique designs. Of these, we're incredibly proud of the Cedarcrest Splash Pad, right in our own backyard in Bloomington, Minnesota (page 26). Life Floor is partnering with municipalities across the United States to produce more outstanding designs, merging aquatic safety with public art to create installations that are sure to be a focal point for any community.

As always, we've completed more projects in 2017 than this publication could ever contain. This year we added installations in the Middle East, Europe, East Asia, Australia, Caribbean, Canada and Mexico, and worked with partners at home, including LEGOLAND® California, Great Wolf Lodge, and Cedar Fair. Life Floor can be found on cruise lines like Carnival and Norwegian, and we're working on amazing projects across the world, with many of the leading brands in hospitality and aquatic entertainment. Perhaps most importantly, we're continuing to partner with NSF to create a safety standard for aquatic surfaces and simultaneously working with local communities to bring aquatic safety surfacing to as many people as possible.

This Lookbook contains a small sampling of the incredible work our team has done this year, riding the wave on our mission to make aquatic environments safer, more beautiful, and more fun.

On behalf of the Life Floor team,

Jonathan Zeller



COWABUNGA,

Check out our new splash pad in LEGOLAND® California Water Park on page 20.

What's inside our 2018 Lookbook?

What's New

6	Ripple 2.0 Introduction
10	Life Fleer Featured Produc

- 20 LEGOLAND® California Splash Pad

26 Cedarcrest Splash Pad

Design with Life Floor

	D ·	<u> </u>	1 . S	C
32	Design	Studio	Introd	uction

- **34** Color Collection
- **36** Texture Collection
- **38** Tile Thickness
- **40** Installation Patterns
- **46** Installation Concepts

Life Floor in Your Facility

52	Applications
E1	Docks

- **70** Splash Pads
- 70 Spidshi Paus
- 78 Cruise Ships
- 84 Other Applications

Technical Support

100	Traction
102	Cushioning
104	Repelcell [™] Technology
106	General FAQs
108	Installing Life Floor
110	Cleaning Life Floor
112	Maintaining Life Floor
113	Replacing Life Floor



Life Floor is a foam-rubber flooring system designed for use in wet areas with barefoot traction. Created as an alternative to concrete and other conventional materials, Life Floor is the only safety surface specifically designed and engineered to perform in aquatic environments.

Why do people love to walk* on Life Floor?

Life Floor combines award-winning safety with unparalleled design capabilities, delivered by an expert team committed to a world-class experience for everyone who interacts with our products.

All over the world, people trust Life Floor to make their aquatic environments look and feel extraordinary.

*While on Life Floor, people also love to run, jump, roll, somersault, dance, dip, cha-cha, skip, saunter, sashay, wiggle, twist, twirl, whirl, or even just sit and relax.



Introducing Ripple Version 2.0

The best just got even better.

For years, **Ripple** has been our most slip-resisting texture and our bestselling product. All over the world, people trust Life Floor's Ripple to perform where everything else has failed, and Ripple delivers.

As we completed over a thousand projects, we discovered ways that we could improve our industry-leading texture. **Deeper grooves to further** reduce hydroplaning. A more tactile surface that looks and feels as slip-resistant as it is. Inspired by our partners in waterparks and splash pads around the world, our designers and engineers collaborated for months to arrive at a set of prototype tiles. These tiles were then field-tested on actual, municipal splash pads throughout Summer 2017.

After completing the season, and passing a battery of expert-designed performance trials, the **verdict was unanimous.** The result is a product that not only lives up to the reputation of Ripple, but surpasses it in every imaginable way.

Introducing Ripple 2.0, or as we sometimes call it, "Gripple."

While extensive laboratory testing has proven that this is our **bestperforming Life Floor tile, ever,** that's not the only reason we know that we can trust it. As parents, we know firsthand that Life Floor does what we say it does, because our kids play on it, too.

Deeper grooves to further reduce hydroplaning.

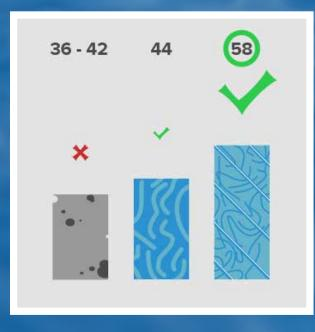
Hydroplaning happens in wet areas when water accumulates and creates a layer between your feet and the ground, resulting in a loss of traction. A splash pad may be especially prone to hydroplaning due to the volumes of water frequently running over its surface.

How does Ripple reduce hydroplaning?

Believe it or not, Ripple has always worked on the same principle as your car's all-weather tires. Grooves called siping allow water to run away from the surface into channels, insuring that the tire is actually meeting the road, or in our case, that your foot is hitting the floor. Our engineers discovered that, by increasing the depth of Ripple's grooves by 75%, we could not only increase overall traction, but specifically increase protection against hydroplaning.

And how has overall traction improved?

At Life Floor, we utilize the British Pendulum Test for surface slip-resistance, which we believe best reproduces real-world conditions in the laboratory testing environment. Recommended British Pendulum Numbers (BPN) for splash pad is over 40. Conventional surfaces, like concrete, have a BPN ranging between 36-42. Ripple Classic has a top BPN of 44, and Ripple 2.0 has a BPN of 58. With a BPN nearly 40% greater than concrete, without being abrasive, Ripple 2.0 is our most slip-resistant texture, ever!



A more tactile surface that looks and feels as slip-resistant as it is.



A gentle deterrent:

When encountering a safety surface as comfortable as Life Floor, some guests like to really push the limits of physical activity. As a gentle reminder that safety is everyone's responsibility, Ripple's new, improved texture features a more tactile grip, while still maintaining the comfortable, non-abrasive surface you expect from Life Floor.

More dramatic relief:

Deeper grooves also mean a more defined texture, and a crisper, more polished look for your aquatic facility.





We're more than the floor. Life Floor creates some of the most innovative products in aquatic recreation and design.



Inspired by our favorite sea life, our new selection of die-cut shapes provides a simple way of providing exciting, fun designs for any facility.

To learn more, visit lifefloor.com/die-cuts

Featured Products

Die-cut Designs



Mosaic Tiles

Created especially for accent areas, including cruise ship pool decks, our mosaic tiles are designed to evoke the effect of traditional glass mosaic without the hard, slippery surface, or the extravagant cost.

To learn more, visit *lifefloor.com/mosiac-tiles*



Depth Markers

A A

IN

Never use another ceramic depth marker.

IN

Our depth markers are die cut from contrasting colored tile, which means the symbols will never fade, they're made from the same material as our Life Floor tiles, which means they'll never shatter like ceramic markers, and they feature our famous Ripple texture, which means they're slip-resisting like the rest of our products.

Perfect with any Life Floor installation, or in place of conventional ceramic depth markers in any aquatic facility.

To learn more, visit: lifefloor.com/depth-markers

Some facilities choose **contrasting** transition colors to mark the borders of their Life Floor tiles, like these **Platypus** transition strips matched with **Ocean**.

16

Transition Strips

Our transition strips make

the grade. Available to accompany tiles in 3/16". 3/8", and 7/8" thickness, and fabricated at our manufacturing line in South Dakota, they eliminate tripping hazards and provide a smooth, finished appearance to any installation.

> To learn more, visit lifefloor.com/transition-strips

Cleaning? We've got you covered.

Customers always ask us, "How do you clean your tiles?" To answer, we developed a unique line of cleaning products. Now cleaning Life Floor is as simple as 1-2-3.

For more information, including detailed cleaning instructions and videos, visit **lifefloor.com/cleaning.**





Life Floor tiles are down at **Surfers' Cove** in

SUK

LEGOLAND CALIFORNIA

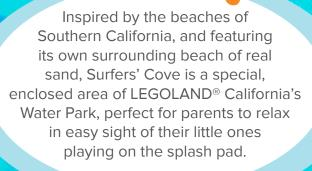
When a challenge like **Surfers' Cove** appears, you just have to catch the wave!

In mid-2017, Life Floor was approached by **Aquatic Design Group** to assist in a fantastic opportunity. **LEGOLAND® California Resort** was planning to create a splash pad for the exciting new **"Surfers' Cove"** section of its waterpark in Carlsbad, CA. The design would incorporate elements selected by the team at **Merlin Magic Making** in the United Kingdom and would require Life Floor to create one new color and two new die-cuts, built to scale in order to match existing LEGO® products.

> The splash pad is not only perfectly integrated with the theming of LEGOLAND® Water Park and Surfers' Cove, but features the award-winning safety and innovative design and engineering that leading brands like LEGOLAND® and Merlin Entertainment's design team, Merlin's Magic Making, have come to expect from Life Floor.

SQUAWK!

Setting the stage in Surfers' Cove are seagulls, crabs, surfers, and even a life guard, all made from LEGO® bricks!



3/8" Ripple Ocean, Turquoise, Goldfish









Color Commentary

A new color, **Goldfish OR.50**, was created especially for this project to match **Pantone**[™] **1505C**.

The best news is, it's now available to everyone. (See page 35.)

Surfers' Cove Splash Pad

Facility: LEGOLAND® California Resort Location: Carlsbad, California, USA Install Date: June 2017 | Installer: Safety4Floors Designers: Merlin's Magic Making, Glen Chambers Design, Kelsi Goss for Life Floor

Square Footage: 1,800 sq ft Texture: Ripple Classic | Tile Thickness: 3/8" Colors: Turquois, Ocean, Goldfish

Custom Die-Cuts

One of the "secrets" to **LEGOLAND® California's** theming is that everything in the Park is built to the scale of actual LEGO® bricks. **Surfers' Cove** is built at 25:1 scale... in this case, it would take 25 LEGO® fish (**Part 64648** for those keeping track at home) laid in a row to equal the length of one Life Floor, custom die-cut fish.

Kish

Field-Testing The Future at Cedarcrest Splash Pad

This summer, our team had an incredible opportunity to trial our most innovative new products, virtually in our own backyard.

Bloomington

Partnering with the City of Bloomington, Minnesota, we worked to revamp their 1,500 square foot splash pad at Cedarcrest Park.

Cedarcrest Splash Pad

features the first examples of two important concepts - our incredible, enhanced texture, **Ripple 2.0** (Page 6), and a geometric, gradient pattern, created with a new, affordable die-cut process and designed by the **Life Floor Studio**.


Life Floor Headquarters (Minneapolis)

With a more slip-resisting, durable, and beautiful solution for municipal parks and other community spaces, created within the parameters of a real-world, public budget, **Cedarcrest Splash Pad** truly represents the future of Life Floor and, we think, of municipal splash pads everywhere. ►►

Durability Testing In Public Space

In developing the new, enhanced version of Ripple (page 6), our research and development team wanted a true test of the texture's **anti-hydroplaning capabilities** and durability against the normal wear and tear of public, outdoor environments. Cedarcrest Splash Pad is a fenceless, public splash pad that is completely exposed to the elements, including shoe traffic from community members.

Essentially, the location was perfect.



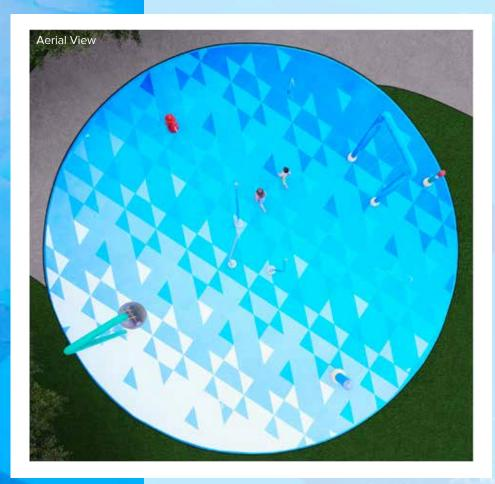


While there are many beautiful splash pads across the Twin Cities, the Cedarcrest Park Splash Pad is unique in that the splash pad is completely open. Bikes ride over it, shoes run across it, and trees line the outer perimeter with a dry playground nearby. This means that the splash pad is covered with leaves, sticks, dirt, sand, gravel, and wood chips on a regular basis.

With the summer season at an end, our development team is pleased to find that Life Floor weathers the outdoors and public spaces extremely well. Life Floor tiles remain adhered, the surface can be easily cleaned from dirt, debris, and leaves, colors appear vibrant, and our slip-resisting texture is just as slip-resisting as the beginning of the season.

"There are different levels of complexity in designing with Life Floor squares: at the very basic level, of course, a design can be entirely squares. At the next level of design, you might add triangles, curves, and then to add complexity, die-cut shapes. This project is a great example of how using basic squares and triangles can be very effective and interesting."

Kelsi Goss, Designer with Life Floor Studio



Designing with **Color Gradients**

Life Floor is unique to splash pad design in that our modular square tiles are easily transformed into dynamic, geometric patterns. Gradient patterns are a great way to utilize space.

The shift from color to color can also be used to make different play zones for multi-age splash features. Multiple colors also hide dirt, leaves, and debris better than a monochrome floor. Put it all together, and a beautifully designed surface creates a visual environment that invites children to run, jump, and splash.

More from Kelsi: "Life Floor originally created a design concept with only squares in a blue gradient for Cedarcrest. We decided to stay with a standard grid, but after looking at photos of the space to understand the context and size of the splash pad, we added triangles for visual interest in such a large area."

Cedarcrest Splash Pad

Facility: Cedarcrest Park Location: Bloomington, Minnesota, USA Install Date: June 2017 | Installer: NLC Inc. Designer: Kelsi Goss for Life Floor

Square footage: 1,520 sq ft Texture: Ripple 2.0 | Tile Thickness: 3/8" Colors: Ocean, Bluebird, Aviator, Iceberg, Porcelain



design, we realized that a **DEDICATED TEAM**, within



charged with a UNIQUE MISSION, was necessary to best serve our partners in ARCHITECTURE and DESIGN, to support RESEARCH and **DEVELOPMENT,** and to drive the **PRODUCT DEVELOPMENT** that would be necessary to bring our tile to the level of the world's best design surfaces. Introducing the new, Life Floor





As we've done more and more work with the leading firms in aquatic

Learn more at lifefloor.com/design ▶▶

Life Floor uses a color palette to meet specific design and **Color Collection** theming needs of facilities. Our tiles last in extreme hot and cold conditions both indoors and outdoors. For maximum comfort, we suggest our lightest color tiles for outdoor use. Pantone®: 4635 RAL: 050 40 20 RX.70
 Terra Cotta
 Pantone®: 7600
 Tiki

 RX.70
 RAL: 040 40 30
 MX.60
Mojave MX.50 Pantone®: 2427 RAL: 140 30 30 Lilypad LX.50 Pantone®: 4655 RAL: 060 60 20 Pantone®: 7494 RAL: 130 70 20 Limelight Pantone[®]: 2283 RAL: 120 80 60 Pantone®: 2269 RAL: 130 70 40 Sepia Sandstone Pantone[®]: 9180 RAL: 085 90 10 Evergreen Olive Ocean Pantone®: 2386 RAL: 260 40 40 RAL: 060 70 20 MX.70 MX.20 LW.40 LX.40 BX.70 LW.70 Pantone®: 2665 RAL: 200 50 40
 Pantone®: 3527
 Iris

 RAL: 350 50 45
 VX.60
Platypus FX.50 Porcelain Pantone®: 9064 RAL: 090 90 05 Onyx Bluebird
 Pantone®: 2184
 Aviator

 RAL: 250 50 40
 DV(40)
Pantone®: 2171 RAL: 240 60 40
 Turquoise
 Pantone®: 7466

 TX.50
 RAL: 200 60 40
Sandba Pantone®: 7506 RAL: 080 90 20 lvory Pantone®: 9184 RAL: 095 90 10 Pantone®: 419 RAL: 000 20 00 MX.30 MX.10 PX.10 GX.90 BX.50 BX.40 Pantone®: 430 RAL: 240 50 05
 River Rock
 Pantone®: 429

 CX 50
 RAL: 000 65 00
Pantone®: 5435 RAL: 100 80 05 Pomegranate RX.50 Pantone®: 1807 RAL: 020 40 50 Boulevard Foghorn GX.30 Goldfish Pantone®: 1505 RAL: 050 60 80 Sunshine Pantone®: 101 RAL: 095 90 59 GX.50 GX.60 OX 40 YX.50 Kestrel Pantone®: 5425 RAL: 240 50 10 Iceberg BX.30 Pantone®: 2127 RAL: 240 70 15 BC.60























"

Life Floor's texture has maintained its integrity over the past two summers. The color has lasted and looks great. Kids love it and parents love it. It is much more comfortable than pourin-place surfaces and so much easier to clean.

Westfield Memorial Pool Westfield, New Jersey

Design with Texture

Life Floor is available in three natural textures. Our **Ripple texture has the highest traction rating when wet.**



Ripple 2.0

Our enhanced Ripple texture has deeper grooves for anti-hydroplaning, a more defined texture, and a crisper, more polished look for your aquatic facility. Popularly used in underwater or low-depth applications such as splash decks, zero-depth entries, slide pads, and around spray features.

Slate

Slate mimics natural stone, adding classic style to your pool decks, bathrooms, showers, and walkways. Now with **MicroTread**[™] for improved traction.

Boardwalk (Coming in 2019)

"





Boardwalk mimics the look of traditional decking while featuring our enhanced, top-performing Ripple technology.

Design with Thickness

Life Floor tiles are available in 3/16", 3/8", and 7/8" thickness options.

Why is tile thickness important?

As tile thickness increases, so does critical fall height and safety. For aquatic environments with young children, we recommend using our 3/8" tile with Ripple, our most slip-resistant texture.



3/16"

Our most economic tile, ideal for coping, stairways, and lower traffic areas.

Dimensions: 24" x 24" x 3/16"



3/8"

Our 3/8" tile has a critical fall height of 1'-0". Ideal for splash pads, zero-depth entries, and other aquatic recreation areas.


Dimensions: 24" x 24" x 3/8"

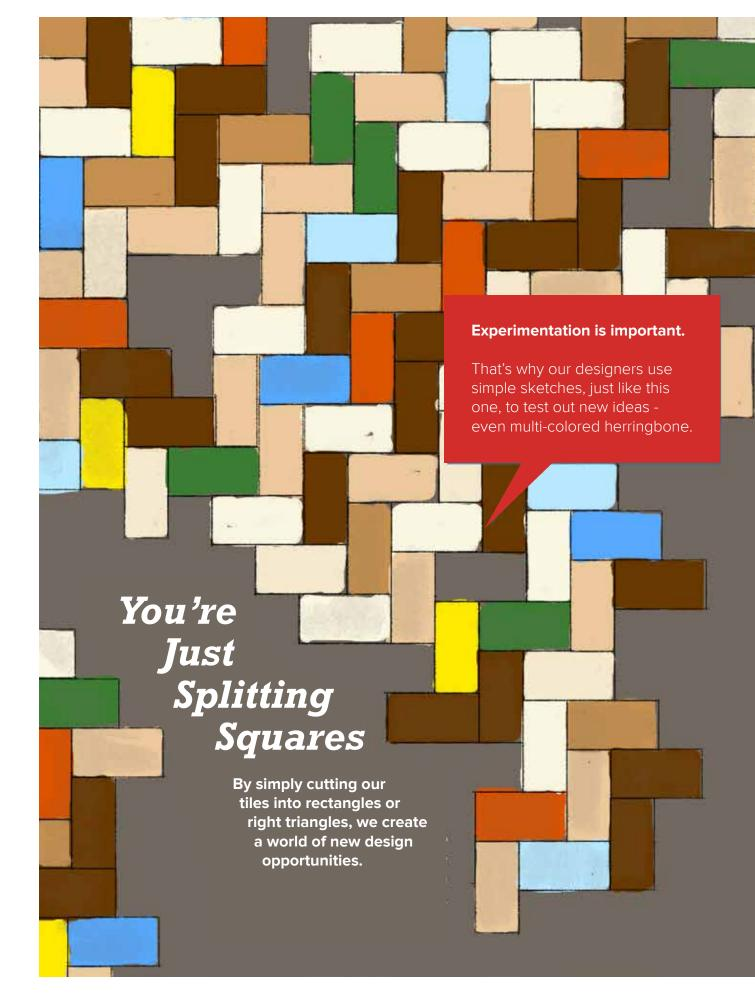



7/8"

Our 7/8" tile has a critical fall height of 4'-0". Ideal for play areas with toddlers and small children, we also recommend using 7/8" tile at the bottom of slides and around play features.

Dimensions: 24" x 24" x 7/8"








Spanish Tiles Terra Cotta with Maple

Milano Boulevard, River Rock, and Foghorn

Or Maybe Try Angles?




Stretch Hexagons Boulevard, River Rock, Foghorn, and Sunshine **Geometric Snakes** Evergreen, Sepia, Olive, Maple, and Coral





Subway Boulevard, Bluebird, and Aviator





Waves Ocean, Bluebird, Aviator, and Iceberg

On and Off the Grid

Life Floor is manufactured in squares, but our tiles can be cut, arranged, and rearranged to create a remarkable number of designs, including rectangles, triangles, and curves.

197 STAR STAR

Have a complex, narrative design in mind? Create a die-cut pattern, or even waterjet our tiles into virtually any shape.

Certified installers are trained to apply our tiles in any layout.

5

Here, 3/8" Mojave and Sepia tiles are matched with Sepia transition strips to create an elegant, smooth finish around the pool and jacuzzi at Dolphin Bay.



Create a gradient look by carefully selecting tiles from our expansive palette.



Die-cut designs are a cost-effective strategy for repeating patterns or logos.

Contrasting light and dark triangles can create stripes or even pinwheels.

Waterject cut designs are only limited by your imagination.



The grid and the checkerboard pattern will always be classics, but here are a few more ideas our designer came up with.




The Possibilities Are Staggering


Many customers prefer a staggered pattern for solid color floors, as this type of design visually blends seams and corners. It can also be dramatic for multi-colored floors.



Mottled Colors Sepia, Tiki, Mojave, Gobi, and Sandstone.




Gradient Steps Kestrel, Bluestone, Heron, and Porcelain



Green Accents Boulevard, River Rock, Foghorn, Porcelain, and Limelight




Mottled Red Sepia, Maple, Coral, and Sandstone

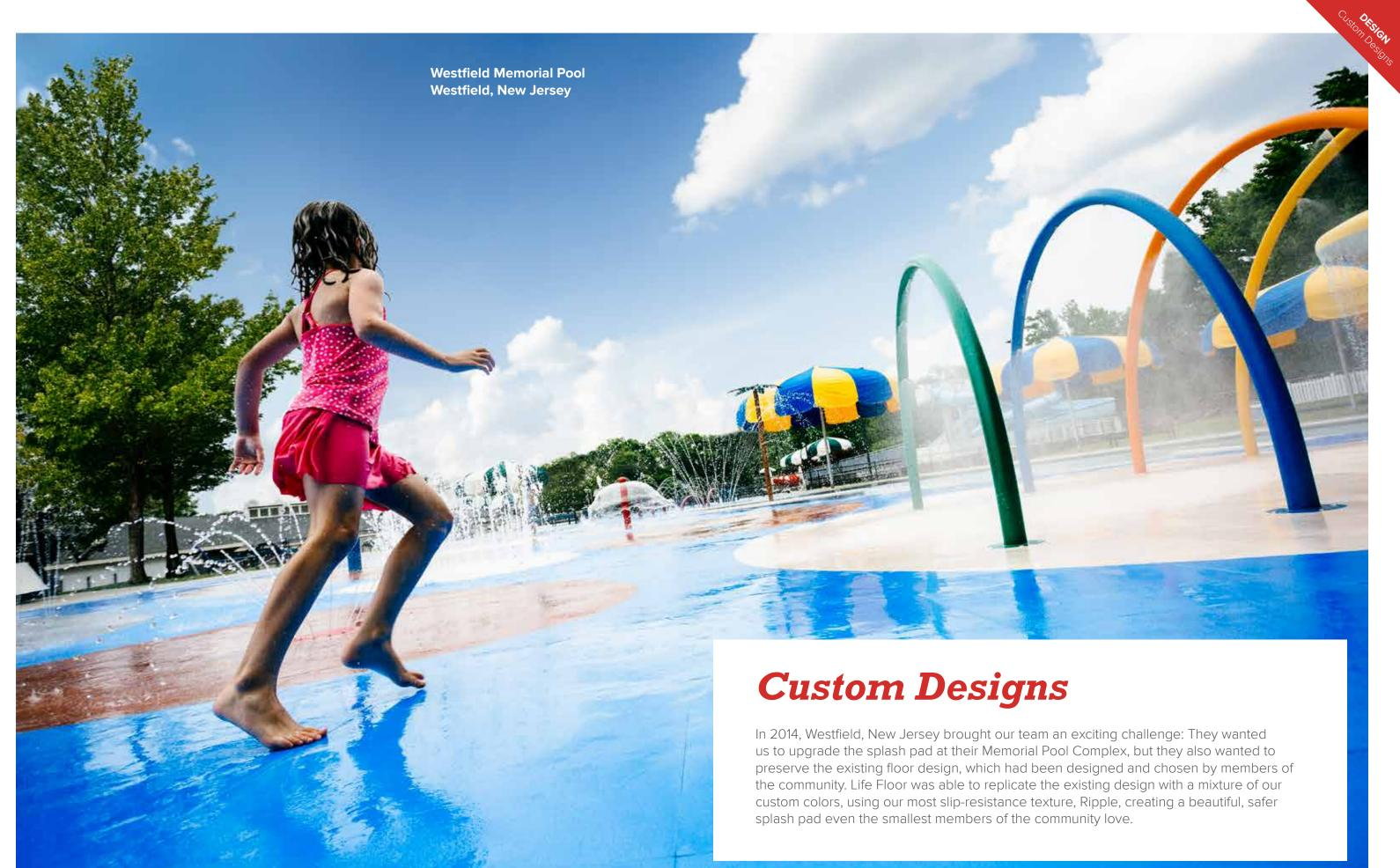


Staggered Stripes and Limelight

Evergreen, Olive, Lilypad,



Iridescence Ocean, Bluebird, Aviator, Iris, Thistle, and Limelight



Themes



High Tide

Our most popular aquatic theme, pairs well with ocean life and bubble die-cuts. High UV-resistance perfect for outdoor applications, including multi-level play structures and splash pads.



Lagoon

A variant aquatic theme, this combination works especially well with splash pads, or in a mosaic for resort-style pool decks.



Seashore

RAL: 190 60 45

This theme is often used for designs evoking shorelines, ponds, and islands. Especially popular for water parks and on splash pads. Pair with shells and other ocean life die-cuts.





Another popular pool deck theme, this one is also popular in community centers, indoors and outdoors.





Iceberg, BX.30

Pantone®: 2169

RAL: 240 70 15















Zuma

This theme is preferred for pool decks, especially in resorts, hotels, indoors and outdoors.





48















Evergreen, LX.70 Pantone®: 2244 RAL: 170 50 35



Patterns


Square-based Patterns






501







303




Triangle-based Patterns










502





Inlaid Design

Custom splash pads can be designed using vector or CAD drawings. Working from a digital file, tiles are run through a waterjet cutter and assembled on-site.

Our team will work with you to create a floor that matches the rest of your park.

The possibilities are endless.



"

After installing Life Floor, we cut our injury rate down by 99%. We would go so far as to say that road rash and scrapes have been totally eliminated.

Bob Dalton Lion Country Safari

"

Lion Country Safari Loxahatchee, Florida





Rotary International Splash Pad Clarksville, Tennessee

Flexible Installation. Full Integration

Life Floor can be incorporated into even the most challenging designs. Our certified installers are trained to work around drains, transitions, and other freatures to create a thoroughly finished look.

Drains and other maintenance features are flush and fully integrated with our tiles.


> Narrative design integrates the deck with both the spray features and the splash pad to enhance the park's rustic wilderness theme.

Bearfoot Island Wilderness Resort, Wisconsin Dells

Bluebird, Mojave, & Sandstone with Sepia bear claw inlays. Designed by Life Floor.

> Life Floor is UV-stable, chemical resistant, and unlike other surfaces, never needs to be repainted or resealed.

Inlaid designs can be as big as your imagination and as small as your finest detail.



Applications

Your feet will be happiest on our tiles, and our tiles are at their best whenever floors are wet and feet are bare. Our most popular applications include: splash pads, slide pads, lily pad landings, slide towers, pools decks, and zero-depth entries. See some of our past and recent projects on the following pages.

Great Wolf Lodge Garden Grove Garden Grove, California July 2016

Mojave Ripple

Proven for Aquatics

In January 2014, the City of Dublin, Ohio began a search for the best surface to renovate their beautiful 8,000 square foot municipal pool. After a nationwide search, the answer was obvious.

Indoor Decks

Dublin Community Recreation Center Dublin, Ohio

Mojave Slate

They chose Life Floor.

Indoor Decks Country Inn & Suites by Carlson Bloomington, Minnesota January 2015

65

River Rock Ripple

10.000






Indoor Decks Country Inn & Suites by Carlson Bloomington, Minnesota January 2015


River Rock Ripple





Fitness + Athletics

Put your decks ahead of the competition.






60



American Family Fitness Glendale, Virginia November 2013

Boulevard Slate





Glendale, Virginia

Boulevard Slate



Indoor Decks American Family Fitness

1 66

120.00

, and a superior

and a state of the state of the

POOP III LES

We have had our Life Floor on the pool deck for the past several years, and are very happy with the results. We went from nearly daily slips and falls, to virtually none. Patrons love it, staff love it, and I would do it again in a minute.

Lisa Gedker City of Maple Grove

Indoor Pool Decks

Maple Grove Community Center Maple Grove, Minnesota September 2011


River Rock Angled Board Custom Texture: Angled Board

-



Outdoor Decks

Dolphin Bay features luxurious full-service spa, the amazing Lido Restaurant, and an incredibly beautiful and comfortable Life Floor deck.







Outdoor Decks Dolphin Bay Resort & Spa

Pismo Beach, California

Mojave & Sepia Slate



River Rock Rustic Board Custom Texture: Rustic Board





"

our wet areas.



11111






We have been overly pleased with Life Floor. It was the perfect flooring solution for

Trevor Leonard Six Flags White Water

"








.....


Florida Aquarium was one of the first installations in 2016 to use new colors from our US color collection. **Lilypad** is a remarkably bright and fun color, especially appropriate for this lily pad and frog-themed splash pad.

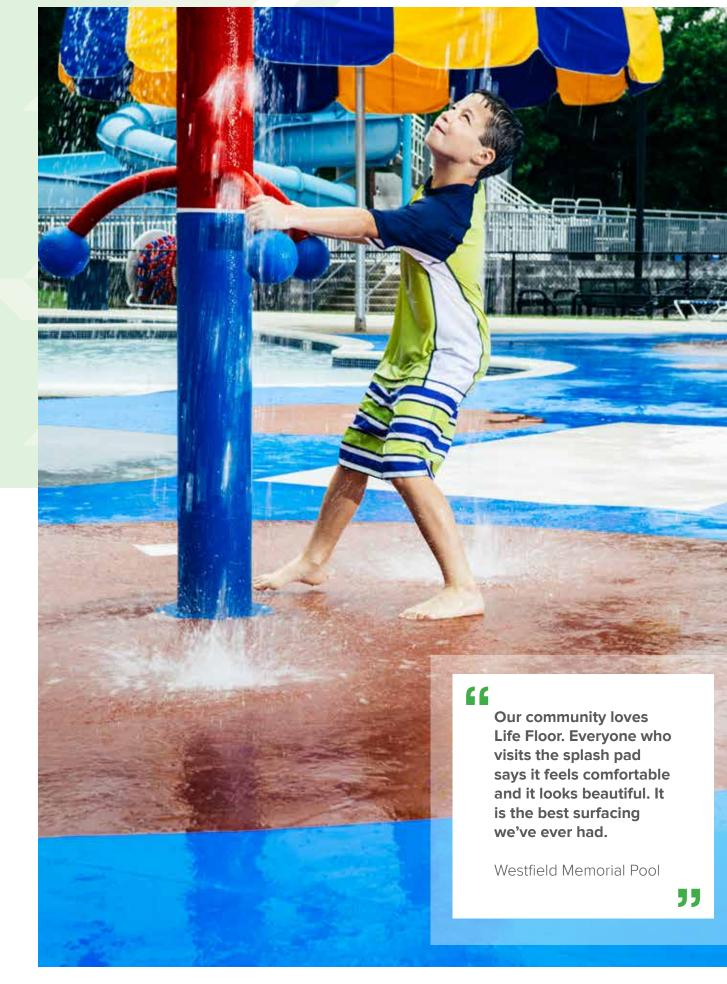



















Splash Pads Westfield Memorial Pool Complex

Westfield Memorial Pool Complex Westfield, New Jersey May 2014

Bluebird, Terra Cotta, & Sandstone Ripple










Cruise Ships Carnival Imagination September 2013

Bluebird, Kingfisher, & Iceberg Ripple





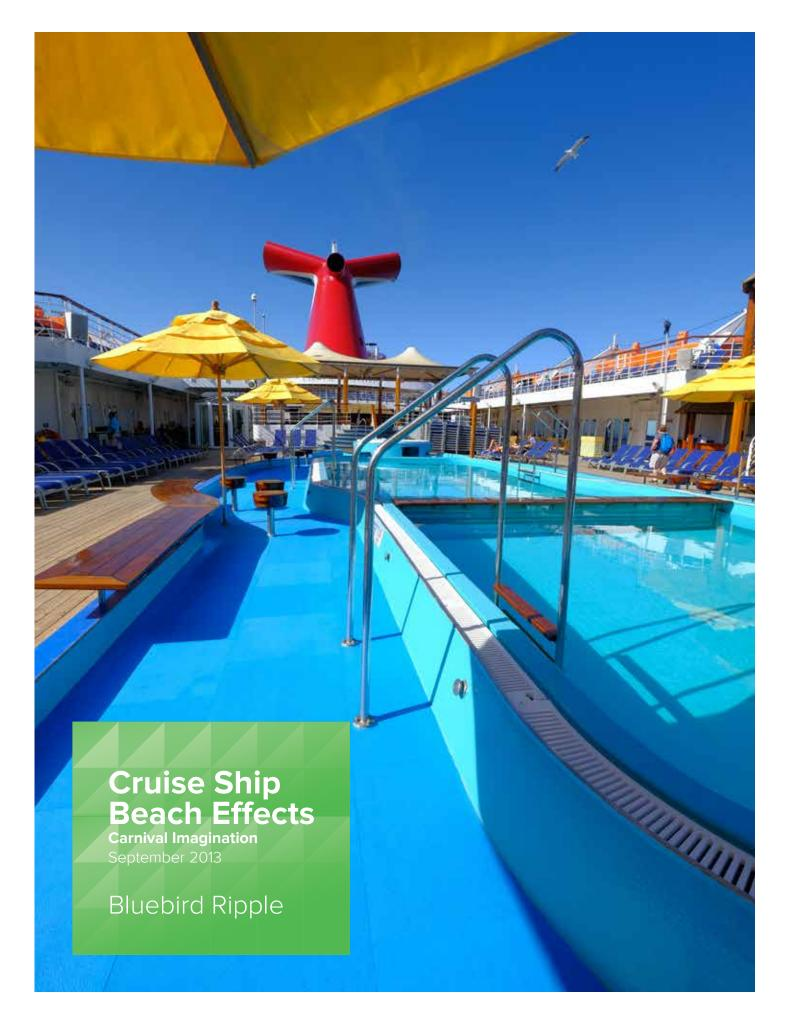










Cruise Ship Water Parks Carnival Imagination September 2013












Play Structures Joker Soaker, LEGOLAND® Winter Haven, Florida

Bluebird Ripple

1





Slide Pads

Carlsbad, California January 2014

Zero Depth Entry Lazy River Elk Grove Parks District

Elk Grove Parks District Elk Grove, Illinois May 2013



Massanutten Resort McGaheysville, Virginia October 2013

"

...............

Life Floor solved a great problem we were having with kids slipping. Since installing, we haven't had any issues or complaints. We have been especially pleased with the tile's color fastness and durability through winter conditions.

Ben Curcio Elk Grove Parks

"

"

In the years that Life Floor has been installed at the zero-depth entry and the floor of the kiddie pool we've had zero problems. Easy to clean, looks good, and we've not had to contact anyone from Life Floor about it (which is perfect!)

Dana Staniunus Massanutten Water Park

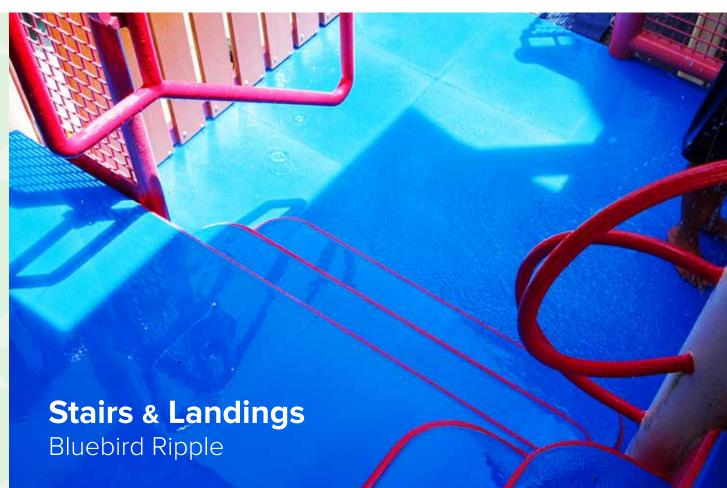
Slide Towers

River Rock Rustic Board Custom Texture: Rustic Board
















Lazy Rivers City of Dublin Community Center Dublin Ohio August 2014

Mojave Slate

HE SIN



Boulevard & Bluestone Slate




Finishes

Life Floor provides multiple solutions to finish your floor.

Depth Markers

Depth markers are fully customizable, installed with the rest of your floor, and made with the same high-performing material as the rest of our tiles.








Drain Covers Drains are easy to fit

with Life Floor. We simply measure the drain, cut a piece to fit, and arc punch holes to ensure proper drainage.





◀

Transition Strips

When surface heights vary, our transition pieces create safer gradations between Life Floor and the substrate.

Coping

Our 3/16" tile wraps around the edge of your pool deck to bring Life Floor's safety and comfort to the very edge of your pool.

Technical Data

Extensive testing has been performed on Life Floor tile, including slip resistance, flame and smoke spread, water and chemical resistance, UV and Ozone stability, temperature stability, and mold resistance. Request full testing reports and MSDs online at lifefloor.com.

Traction/Slip-resistance

ASTM 303-93(2008) BPN Value when wet: Ripple 55-58; Ripple Classic 42-45; Slate 40-42.

Cushioning/Impact Attenuation

ASTM F 1292-10; Standard Specification for Impact Attenuation of Surface Systems Under and Around Play Equipment: 3/8" tile: 1'-0", 7/8" tile: 4'-0".

Water Permeability

ASTM F 1551-09: Standard Test Methods for Comprehensive Characterization of Synthetic Turf Playing Surfaces and Materials: Suffix-DIN 18-035, Part 6: Water Permeability of Synthetic Turf Systems and Permeable Bases: Products will not allow vertical drainage.

Flammability

ASTM E648-03 Critical Radiant Flux Class 1 interior floor finish rating ASTM E84-04 Flame Spread Index 255, Smoke Development Index 300 IMO Certified for interior and exterior finishesy

Physical Properties

UV Stable, antimicrobial, closed cell, chemical resistant

©2017 MNY Group, LLC

Life Floor is a Registered Trademark of MNY Group, LLC. All Rights Reserved.


For more information, and for the latest product information, always visit www.lifefloor.com.

Life Floor is made in the USA in South Dakota.

2010 East Hennepin Ave #8 Building 8, Suite 206 Minneapolis, Minnesota 55413

612.567.2813 solutions@lifefloor.com

Photography by Edward Addeo, Jennifer Ceci, and Garrett Reid





Life Floor® is a registered trademark of MNY Group, LLC. ©2018 MNY Group, LLC. All rights reserved.